

# **ECONOMIC SIGNIFICANCE** OF RECREATIONAL BOATING IN

# OHIO

# nmma.org



TOTAL ANNUAL **ECONOMIC IMPACT**OF RECREATIONAL BOATING:

\$290.5 MILLION

#### CONGRESSIONAL DISTRICT 6

Number of Recreational Boats\*

29,282

Recreational Boating Industry Businesses

**Total Jobs** 

2.291

Annual Recreational Boating-Related Spending

**\$123.3** MILLION

#### RECREATIONAL BOATS IN OH-6

TOTAL BOATS*	29,282
REGISTERED BOATS	29,282
Power boats	26,245
PWCs	2,661
Sailboats	367
Other Boats	9
HOUSEHOLDS PER BOAT	9.8









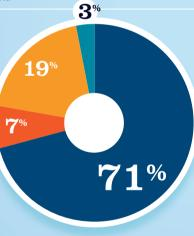


\* Total boats are registered boats as reported by states to the USCG.

#### RECREATIONAL BOATING **CREATES JOBS IN OH-6**

TOTAL BOATING JOBS	400
Boat Building	-
Motor / Engine Mfgr.	14
Accessory / Supplies Mfgr.	77
Dealers / Wholesalers	26
Boat Services	283





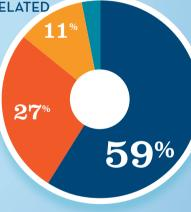
- BOAT BUILDING †
- MOTOR/ENG, MFGR.
- ACC./SUPPLIES MFGR.
- DLRS/WHOLESALERS BOAT SERVICES

† 0%

### RECREATIONAL BOATING-RELATED **BUSINESSES IN OH-6 TOTAL BUSINESSES** 37

**Boat Building** Motor / Engine Mfgr. Accessory / Supplies Mfgr. 4 Dealers / Wholesalers 10 **Boat Services** 22





3%

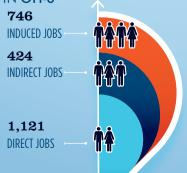
- BOAT BUILDING †
- DLRS/WHOLESALERS
- MOTOR/ENG. MFGR.
- ACC./SUPPLIES MFGR.
- BOAT SERVICES

† 0%

# **ESTIMATED JOBS IMPACT OF RECREATIONAL BOATING-RELATED SPENDING IN OH-6**

EST. TOTAL JOBS	> 2,291
EST. TOTAL LABOR INCOME	MILLIONS \$94.9
Fst. Direct Income	\$9 <b>4.9</b> \$38.5
250.5	\$20.5 \$23.7
Est. Indirect Income	42511
Est. Induced Income	\$32.7





#### RECREATIONAL BOATING **INDUSTRY SALES IN OH-6**

	MILLIONS
Boat Building	\$0.0
Motor / Engine Mfgr.	\$8.2
Accessory / Supplies Mfgr.	\$4.2
TOTAL MFGR. SALES	\$12.4
Dealers / Wholesalers	\$13.5
Boat Services	\$56.1
<b>TOTAL RETAIL &amp; SERVICES SALES</b>	> \$69.6
ROAT RUIL DING ON DIRS/WHOLESALERS	

- MOTOR/ENG. MFGR.
- BOAT SERVICES
- ACC./SUPPLIES MFGR.



Source: NMMA's Center of Knowledge; Recreational Marine Research Center at Michigan State University